



Mortars Premium & The Earth Collection

Graphenstone®: MortarFine Premium, MortarBase Premium, MortarSuper Premium, Naturglue Premium, Firenzza and Modena.

EPD® registration number: S-P-01618

Publication date: 2019/08/26

Scope of the EPD®: International

EPD® based on:

PCR 2012:01 Construction products and

construction services v 2.3

Sub-PCR-A Mortars applied to a surface



Version: 1st

Valid until: 2024/08/25

UN CPC code: 37510

INDEX

ENVIR (DNMENTAL PRODUCT DECLARATION	
	PHENSTONE® MORTARFINE PREMIUM	
1.	Programme related information	
2.	•	
3.	Environmental performance related information	20
4.	Interpretation of results	24
5.	Differences regarding previous version of the EPD®	
6.	Verification	26
7.	References	26
ANNI	EX I. Environmental performance of GRAPHENSTONE® Modena	27
ANNI	EX II. Environmental performance of GRAPHENSTONE® MortarBase Premium	30





















ENVIRONMENTAL PRODUCT DECLARATION

GRAPHENSTONE® MORTARFINE PREMIUM

1. Programme related information

Name of the programme and programme operator	The international EPD® System, operated by EPD® International AB
Reference PCR document	PCR based on ISO 14025:2010 and EN 15804: A1 2012:01 Construction products and construction services v 2.3 Sub-PCR-A Mortars applied to a surface
EPD® Registration number	S-P-01618
Publication date	2019/08/26
Verification date	2019/08/25
Version	1st
EPD® Validity	5 years (2024/08/25)
Geographical scope of the EPD®	International
Further information on the next website	www.environdec.com

2. Product related information

2.1. Specification of manufacturing company

2.1.1. Company related information

Company responsible of EPD® publication	INDUSTRIA ESPAÑOLA PARA EL DESARROLLO E INVESTIGACIÓN 2100, S.A. (IEdiSA) Polígono industrial Poliviso. c/ Carpinteros, 25 41520 El Viso del Alcor, Sevilla - SPAIN
Contact	Laura García +34 955 292 068 / +34 955 529 935 quality@graphenstone.com www.graphenstone.com





















2.1.2. Company description

IEdiSA is a company located in El Viso del Alcor (Sevilla). It is the world's leading manufacturer of eco-friendly products such as paints, coatings, mortars, adhesives and insulation with graphene technology under brand Graphenstone®. Its formulations improve in properties exponentially, mainly in the saving of the material consumption, since it is worked at nanoscales, achieving hardness, resistance and elasticity superior to any common coating.

2.1.3. Environmental Management Systems information

As a result of the company continuous concern about environmental improvement of its products, IEdiSA has the next certifications: ISO 9001 Quality Management Systems since 2013 (registration number: ES-0610/2013) and ISO 14001 Environmental Management Systems (registration number: ES-2013/0248).

2.1.4. Environmental policy of the company

IEdiSA believes that personal and business honesty is a core value of its internal relationships, with its suppliers, its customers, and the environment, so it is committed to complying with the laws, regulations and normative that competes both for quality and environment and with other internal commitments subscribed by the company itself.

IEdiSA manufactures products respecting the declared specifications and minimizing the environmental impacts associated to their activities, reducing waste, reusing water as a raw material, and manufacturing lime through an artisanal system, among other measures.

IEdiSA particularly considers suppliers and subcontractors to achieve Quality and Environment objectives, encouraging them to develop best environmental practice by creating a mutually cooperative relationship.

IEdiSA is committed to the continuous improvement of the productivity of its facilities through the rational use of natural resources and energy, reducing, whenever possible, waste generated in all operations and facilitating their recycling.

IEdiSA consumes in its facilities certified green electricity arise from 100% renewable sources.



















2.1.5. Company logotype

IEdiSA is represented by two logotypes, the first is corresponding to own company logo and the second represents *Graphenstone®* products range.





2.2. Product specifications

UN CPC Code 2.2.1.

UN CPC 37510

2.2.2. Commercial name of the products

The present EPD® covers two mortars range, Premium and The Earth Collection, including the following products:

PREMIUM RANGE: Graphenstone[®] MortarFine Premium, Graphenstone[®] MortarBase Premium, Graphenstone® MortarSuper Premium and Graphenstone® Naturglue Premium.

THE EARTH COLLECTION (TEC) RANGE: Graphenstone® Firenzza and Graphenstone® Modena.

Environmental Product Declaration has been based on mortar range Graphenstone® MortarFine Premium, so the declared environmental results as well as its further interpretation corresponds to the mentioned product. Likewise, the obtained results of the reference product are also representative for the mortars Graphenstone® MortarSuper Premium, Graphenstone® Naturglue Premium and Graphenstone® Firenzza, since the existing difference among their life cycle environmental impacts are lower than 10%.

On the other hand, the environmental results corresponding to the product Graphenstone® Modena are attached in Annex I, and the environmental results of Graphenstone® MortarBase Premium can be found in Annex II.



Figure 1. Illustration of the different products contained at the mortars ranges Graphenstone® Premium and The Earth Collection (TEC) in its marketed presentation.

2.2.3. Description of the product and production process

The product ranges Graphenstone® Premium and The Earth Collection (TEC) are bi-component mortars made from high quality aerial lime with graphene technology, which are characterized by its mechanical strength and workability, as well as for its excellent water vapour permeability that avoids moisture from capillarity water absorption and condensations. Furthermore, these mortars absorb atmospheric CO2 on places where they are applied, in addition to be suitable both in indoor and outdoor environments and they do not produce emissions of volatile compounds as well as formaldehyde.

Mortars are presented separately in two containers, which include the aggregates (calcium carbonate) and graphene lime (Kalgraphin Premium), that are the required materials for mixing operation to further application of the product.

According to the intended function of each mortar, we can find the following products:



















GRAPHENSTONE

PREMIUM RANGE

 Graphenstone® MortarFine Premium is a fine natural mortar with graphene technology suitable for plastering, as well as for rehabilitation and restoration processes on buildings. The product is applied in one or two layers depending on the intended finish, and it is mainly used for rendering, although this mortar can be used in other type of surfaces as prefabricated panels, concrete, tiles or paintings.



• Graphenstone® MortarBase Premium is a natural bed mortar with graphene technology suitable for rendering, grouting on rehabilitation works, in addition to restoration processes of buildings. The product has coarse aggregate, so it is applied as first regulation coat and can be used in most common construction surfaces, as brick, concrete or masonry.



Graphenstone® MortarSuper Premium is a natural superfine mortar with graphene technology, which has been designed for the performing of high-end decoration finishes such as ironing, textured or combed. The product is suitable for plastering, as well as rehabilitation and restoration processes, although it can be applied in other type of surfaces with a previous proper conditioning of the support.



















GRAPHENSTONE



• Graphenstone® Naturglue Premium is an ecological adhesive mortar with graphene technology which is characterized by its high quality and flexibility. The product is suitable for bonding ceramic tiles, as well as for anchoring procedures of insulation boards and non-flooding solutions.



THE EARTH COLLECTION (TEC) RANGE

• Graphenstone® Modena is a coating composed by natural aerial lime with a graphene technology which is suitable both in indoor and outdoor environments. The product is mainly applied for rendering and plastering, and it creates a highly breathable mineral support.

Likewise, the technical features of this mortar enable the same results in horizontal and vertical surfaces.


















GRAPHENSTONE





• Graphenstone® Firenzza is a natural hydraulic lime mortar with graphene technology highly flexible and tough, which is suitable for the performing of high-end decoration structures. The product is used for rendering and plastering, and its application provides a mineral finishing with a significant breathability and durability.



With regard to the manufacturing process of the mentioned products, it is structured by two production processes according to the obtained compound (aggregates and graphene lime), being both of them a batch cycle.



















The manufacturing process of the aggregates consists on endless screw driven by an engine, which performs the mixing procedure of the material on a hopper. Aggregates are stored and dosed in silos before the mentioned treatment. Finally, the product is packed on bagging machine for its further distribution.

The entire production phases previously described are detailed at Figure 2.

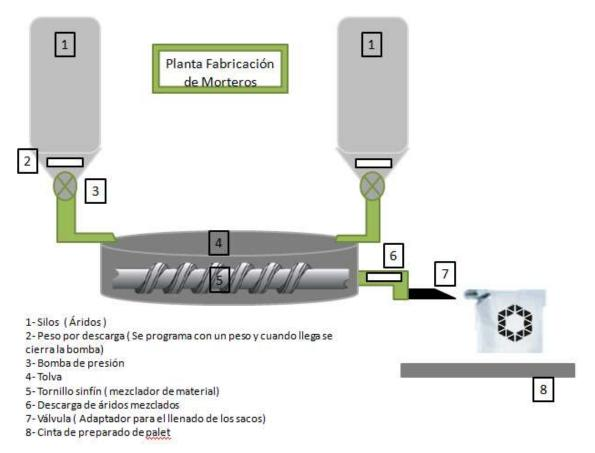


Figure 2. Aggregates production process.

The production process of graphene lime consists on a tank where the mixing is performed, and a bomb equipped with a mechanical filter. Furthermore, it also contains a dosing machine which pigments are added for the manufacturing of coloured mortars. Finally, the product is packed for its subsequent marketing.

The entire production phases previously described are detailed at Figure 3.



















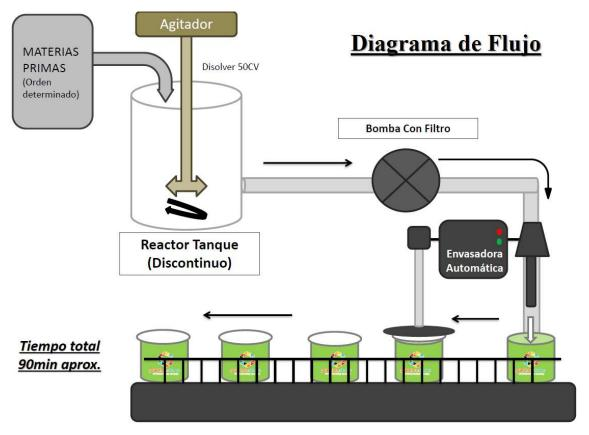


Figure 3. Graphene lime production process.

2.2.4. Content declaration

During the product life cycle, hazardous substances listed in "Candidate List of Substances of Very High Concern (SVHC) for authorization", are not used in excess of 0.1% of the product weight.

The verifier and the operator of the programme do not make any affirmation nor present any legality about the product.

The product under study is composed by the next materials:

RAW MATERIAL	PERCENTAGE
Calcium carbonate	60% - 80%
Aerial lime	20% - 40%
Graphene	<0.1%

















Data quality and assignment of loads 2.2.5.

Specific data have been taken for the quantities of materials and energy used during the product life cycle. These data have been supplied by IEdiSA, referring to year 2017, and come from primary data of manufacturing plant. The presented results on this document are valid for the EPD® until there are no substantial modifications that can affect the impacts of the product. Substantial modifications have taken into account when the impacts of the product increase more than 10% per functional unit.

Generic data have been taken for the impact per unit of matter or energy. These data have been gathered from Ecoinvent LCA database, version 3.4, which has a renowned international prestige. It has been selected as a reference database due to its coincidence with the flows of matter and energy on the following aspects:

- Geographic representativeness: data come from areas with the same legislative framework and electric mix.
- Technological equivalence: data derive from the same physical and chemical processes, or at least the same technological coverage.
- Limits to nature: data contain all quantitative information needed for EPD[®]
- Limits towards technical systems: the considered stages in the life cycle are equivalent.

2.3. Functional unit

Raw materials extraction and processing, transportation to factory, manufacturing, distribution to customer, installation, use, transportation to the waste manager and end of life of Graphenstone® MortarFine Premium product quantity needed to cover 1 m² of surface, guaranteeing their technical specifications. This amount corresponds to 3 kg of mortar applying a layer thickness of 2-3 mm. The Reference Service Life of the product is 60 years.

2.4. Differences regarding previous versions of the EPD®

The present document constitutes the EPD® first version of the products under study.

2.5. Methodology and hypothesis

It has been conducted a Life Cycle Assessment of the product including the entire stages of life cycle (from cradle to grave). The EPD® has been performed following the established guidelines of the next Product Category Rules (PCR): Construction products and construction services. 2012:01, version



















2.3 and Sub-PCR-A Mortars applied to a surface. It has been used the impact method CML-IA baseline v 3.05, as well as EDIP 2003 v 1.06 for the calculation of waste production. With reference to loads assignment, the polluter pays principle has been followed. At the same time, in those processes where it has been necessary to make an allocation of charges, it has followed a criterion mass.

It have been used specific data with regard to raw materials and ancillary materials usage, in addition to power consumption, waste production and emissions produced to air, soil and water (non-existent). These data correspond to year 2017.

The power consumption at manufacturing plant is based on certified green electricity arise from 100% renewable sources. The electricity consumption of 1 MJ represents the emission of 3 g CO₂-eq.

In order to determine the emissions per kg of matter, kWh of energy or Tnkm conveyed, the Ecoinvent LCA database v. 3.4 has been used.

With reference to waste transportation from manufacturing plant and installation site to waste manager, it has been established a default distance of 50 km.

2.6. Description of the processes and system boundaries

The present EPD® is structured by life cycle stages established according to the next reference standards: PCR Construction products and construction services v 2.3 and Sub-PCR-A Mortars applied to a surface, both based on UNE-EN 15804 regulation. This EPD® is from cradle to grave.

















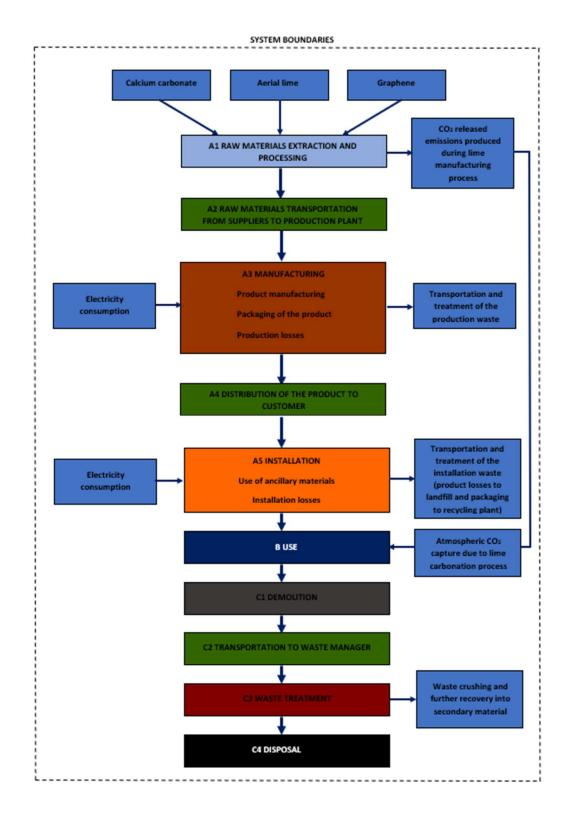


Figure 4. System boundaries and description of significant processes

















2.6.1. Product stage A1-A3

Product stage is structured by the following modules: Raw materials extraction and processing (A1), Raw materials transportation to production plant (A2) and Manufacturing (A3). As allowed by UNE-EN 15804 regulation, the results of A1, A2 and A3 modules have been grouped into a single stage (A1-A3).

A1-RAW MATERIALS EXTRACTION AND PROCESSING

This module takes into account the extraction and processing of raw materials, as well as the produced energy prior to manufacturing process under study. As can we see at Figure 5, the production of calcium hydroxide generates CO₂ during transformation of CaCO₃ to lime (calcium oxide). The same amount of CO₂ released to the atmosphere by decarbonation is subsequently fixed during use phase of the product, when lime becomes to calcium carbonate. As a consequence, the emissions of CO₂ produced on this module only come from the production of electricity and heat, which are significantly low due to the use of biomass at manufacturing plant.

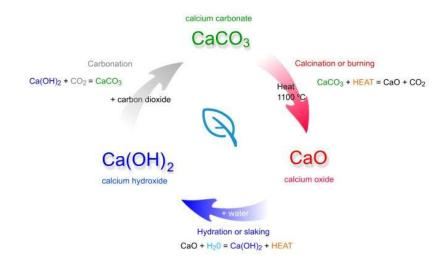


Figure 5. Lime cycle: Calcium carbonate-Calcium oxide-Calcium hydroxide.

A2-RAW MATERIALS TRANSPORTATION

This module includes the transportation of all raw materials from the supplier to manufacturing plant. It has been entered the specific distance and type of lorry for each raw material.

A3-MANUFACTURE

This module includes the consumption of power, additives and packaging materials during manufacturing process. At the same time, it also assess the emissions of production plant which



















are not originated from the fossil fuels combustion (non-existent), as well as the transportation of produced waste to the manager and its further treatment.

With regard to the environmental impacts arise from losses of manufacturing process, it have been allocated to the three modules included at Product Stage (A1-A3). At the same time, it has been taken into account the transportation and subsequent disposal on landfill of these losses as inert waste.

2.6.2. Construction process stage A4-A5

Construction process stage is structured by the modules Distribution of the product to customer (A4), and Installation (A5).

A4-DISTRIBUTION OF THE PRODUCT TO CUSTOMER

Module A4 Distribution of the product to customer includes the transportation of the finished product from manufacturing plant to installation site. With reference to distance calculation, it has been performed a weighted average of the existing distance between production plant and the different countries where the product is marketed according to its percentage of sales. The main parameters which this module has been based, are described in the next table:

Туре	Parameter	Unit (expressed per Functional Unit)
Truck	Type of vehicle and fuel consumption, type of vehicles used for transport	Lorry > 32 Ton. Diesel consumption of 31,1 L/100 Km Transoceanic freight ship
	Distance	700 km by lorry 3.022 km by freight ship
	Capacity utilization (including empty returns)	% assumed on Ecoinvent v. 3.4
	Packaging	0,045 kg (polypropylene can and paper bag)
	Mass of the product (including packaging)	3,05 kg

Table 1. Specifications for product transportation.

A5-INSTALLATION

Module A5 Installation includes all the materials, as well as the needed energy used for the installation of the product. At the same time, it also takes into account the transportation and further treatment of the produced waste during this phase.

With regard to the previous point, installation losses of 2% has been estimated, which it has been considered its transportation to waste manager and their subsequent disposal on landfill as inert waste.























Following the polluter pays principle, in the case of waste from product packaging it has only been taken into account its transportation to waste manager, due to these materials are potentially recyclables.

During the product installation process, several types of instruments and ancillary materials are required (detailed in the next table below), which their environmental impacts regarding to product life cycle have not been considered, since these are negligible due to the number of reuses performed with the mentioned elements. As an exception, it only has been taken into account the electricity consumption arise from the mechanical shaker needed for product mixing.

The most common installation scenario for the product under study is the application by trowel, as well as for its further finishing.

Parameter	Value/Description
Ancillary materials for installation	Mechanical shaker, bucket and trowel
Water use	None
Other resources use	None
Quantitative description of energy type (regional mix) and consumption during the installation process	Spanish electric mix 0,08kWh (Mechanical shaker)
Direct emissions to air, soil and water	None
Waste of materials at place, before the processing of waste, generated during the installation of the product (specified by type)	Product losses: 0,06 kg (2% of the product weight) Packaging waste: Polypropylene can 0,033 kg Paper bag 0,012 kg
Output flow of materials (specified by type) resulting from the processing of waste at the site, i.e. during collection for recycling, recovery (recovery) or discharge (specifying the route)	Packaging waste are 100% collected and processed as recovered material. Product losses are disposed on landfill as inert waste.

Table 2. Specifications for product installation

2.6.3. Use stage B1-B7

B1-USE

This module includes all environmental aspects and impacts during the normal use of the product, with the exception of water and power consumption.

The environmental impacts of the product show negative values on this module over Global Warming indicator, since any type of material is consumed nor any emission is released during the Reference Service Life of the product. Furthermore, as has been stated previously at section A1 (Raw materials extraction and processing), the product under study captures atmospheric CO₂ where it is applied due to the lime cycle. This chemical process has been estimated as 111g of CO₂ fixation per kg of mortar.

B2-MAINTENANCE

The product under study does not require any type of maintenance during its Reference Service Life (60 years).

B3-REPAIR

The product under study does not require any type of repair during its Reference Service Life (60 years).

B4-REPLACEMENT

The product under study does not require any type of replacement during its Reference Service Life (60 years).

B5-REFURBISHMENT

The product under study does not require any type of refurbishment during its Reference Service Life (60 years).

B6-OPERATIONAL ENERGY USE

The product under study does not require any type of energy consumption during its Reference Service Life (60 years).

B7-OPERATIONAL WATER USE

The product under study does not require any type of water consumption during its Reference Service Life (60 years).





















2.6.4. End of life stage C1-C4

This stage includes the transportation and further treatment of the produced waste once Reference Service Life of the product has elapsed. End of life stage is structured by the following modules: C1 Demolition, C2 Transport to waste manager, C3 Waste processing and C4 Disposal.

The End of life scenario considered for this studio, is based on the fact that the entire product weight is crushed and subsequently recovered into secondary material, which it will be incorporated on a new product life cycle. Therefore, following the polluter pays principle, it has only been taken into account the waste transportation to recycling plant.

On the other hand, it has been considered that the environmental impacts arise from the demolition of building where the product is installed, as well as the impacts resulting from the separation of materials performed in waste treatment processes, are negligible in comparison with the rest of impacts produced during the product life cycle.

Graphenstone® MortarFine Premium
3 kg (mixed with the rest of building waste)
100% of the product weight is crushed and recovered into secondary material
There is not any disposal scenario
Truck with trailer with an average load of 16-32 Tn and diesel consumption of 25 litres per 100 km 50 km of average distance to the recycling plant

Table 3. Specifications for the End of life of the product

2.6.5. Additional information beyond product life cycle

BENEFITS AND LOADS BEYOND THE SYSTEM BOUNDARIES:

The potential benefits of the recycling of factory waste and the recycling of the product after the end of its useful life have not been taken into account.

Based on the system boundaries indicated in the reference standards PCR Construction products and construction services v. 2.3 and Sub-PCR-A Mortars applied to a surface, the following processes have not been taken into account:



















- Manufacturing of the production of capital goods with an expected lifetime of over three years, buildings and other capital goods.
- The maintenance activities of the production plant.
- Transport carried out by workers on the home-factory-home journey.

2.7. EPD® comparison within the same product category

"EPD of construction products may not be comparable if they do not comply with EN 15804"

"Environmental product declarations within the same product category from different programs may not be comparable"

2.8. EPD® validity

The present EPD® has a five years validity from its publication date.

In case of changes that lead to a deterioration in any of the environmental impact indicators of the product life cycle of more than 10% over the current declaration, the EPD® must be updated.

3. Environmental performance related information

3.1. Potential environmental impacts

This section indicates the potential impacts over the environment of the Graphenstone® MortarFine Premium product life cycle, based on the stated guidelines of PCR 2012:01 Construction products and construction services v 2.3 and Sub-PCR-A Mortars applied to a surface. Likewise, the obtained results of the reference product are also representative for the mortars Graphenstone® MortarSuper Premium, Graphenstone® Naturglue Premium and Graphenstone® Firenzza, since the existing difference among their life cycle environmental impacts are lower than 10%.

On the other hand, the environmental results corresponding to the product Graphenstone® Modena are attached in Annex I, and the environmental results of Graphenstone® MortarBase Premium can be found in Annex II.



















Indicator	Product stage	Construc	tion stage	Use stage		End of I	Module D	TOTAL		
	A1-A3	A3 A4 A5 B1-B7		C1	C2	C2 C3 C4				
Abiotic depletion of resources (Elements) (Kg-eq Sb)	1,61E-05	3,83E-07	3,91E-07	0	Not relevant	7,43E-08	Not relevant	0	MND	1,70E-05
Abiotic depletion of resources (Fossil) (MJ)	3,34E+01	4,33E+00	1,08E+00	0	Not relevant	3,61E-01	Not relevant	0	MND	3,92E+01
Global Warming (kg CO₂-eq)	4,37E+00	2,82E-01	1,24E-01	-3,30E-01	Not relevant	2,40E-02	Not relevant	0	MND	4,47E+00
Ozone layer depletion (Kg CFC 11-eq)	3,04E-07	5,29E-08	1,11E-08	0	Not relevant	4,45E-09	Not relevant	0	MND	3,72E-07
Photochemical oxidation (kg ethyene-eq)	8,31E-04	9,80E-05	2,76E-05	0	Not relevant	3,62E-06	Not relevant	0	MND	9,61E-04
Acidification (kg SO ₂ -eq)	9,90E-03	2,63E-03	4,86E-04	0	Not relevant	5,62E-05	Not relevant	0	MND	1,31E-02
Eutrophication (kg PO ₄ ³ -eq)	4,22E-03	3,20E-04	1,40E-04	0	Not relevant	1,20E-05	Not relevant	0	MND	4,69E-03

Table 4. Potential environmental impacts of the life cycle of 1m² of Graphenstone® MortarFine Premium.























3.2. Resources use

Indicator		Product stage	Construc	tion stage	Use stage	End of life stage				Module D	TOTAL
			A4	A5	B1-B7	C1	C2	C3	C4	•	
Non-renewable	Material resources	0	0	0	0	0	0	0	0	MND	0
resources (MJ)	Energy resources	3,34E+01	4,33E+00	1,08E+00	0	Not relevant	3,61E-01	Not relevant	0	MND	3,92E+01
	Total	3,34E+01	4,33E+00	1,08E+00	0	Not relevant	3,61E-01	Not relevant	0	MND	3,92E+01
Renewable	Material resources	0	0	0	0	0	0	0	0	MND	0
resources (MJ)	Energy resources	4,63E+00	8,75E-02	2,66E-01	0	Not relevant	5,45E-03	Not relevant	0	MND	4,99E+00
	Total	4,63E+00	8,75E-02	2,66E-01	0	Not relevant	5,45E-03	Not relevant	0	MND	4,99E+00
Secondary resources	Material resources	0	0	0	0	0	0	0	0	MND	0
Material (kg) Energy (MJ)	Energy resources (renewable and non-renewable)	0	0	0	0	0	0	0	0	MND	0
Total amount of w footprint) (m ³)	vater (water	1,83E-02	9,03E-04	5,58E-04	0	Not relevant	6,99E-05	Not relevant	0	MND	1,98E-02
Amount of water (m ³)	used directly	0	0	0	0	0	0	0	0	MND	0

Table 5. Use of resources of the life cycle of 1m² of Graphenstone® MortarFine Premium.























GRAPHENSTONE

THE ORIGINAL AND AUTHENTIC

3.3. Other indicators describing waste categories

Indicator	Product stage Construction stage		Use stage		End of I		Module D	TOTAL		
	A1-A3	A4	A5	B1-B7	C1	C2	C3	C4		
Hazardous waste (kg)	4,67E-05	2,40E-06	1,57E-06	0	Not relevant	2,18E-07	Not relevant	0	MND	5,09E-05
Non-hazardous waste (kg)	4,37E-01	2,62E-01	7,71E-02	0	Not relevant	1,78E-02	Not relevant	0	MND	7,93E-01
Radioactive waste (kg)	1,99E-04	3,07E-05	9,35E-06	0	Not relevant	2,54E-06	Not relevant	0	MND	2,42E-04
Components for reuse (kg)	0	0	0	0	0	0	0	0	MND	0
Materials for recycling (kg)	0	0	4,50E-02	0	0	0	3,00E+00	0	MND	3,05E+00
Materials for energy recovery (kg)	0	0	0	0	0	0	0	0	MND	0
Exported energy (MJ)	0	0	0	0	0	0	0	0	MND	0

Table 6. Other indicators describing waste categories of the life cycle of 1m² of Graphenstone[®] MortarFine Premium.























4. Interpretation of results

As we can see in Figure 6 and Table 7, the environmental impacts of Graphenstone® MortarFine Premium product life cycle concerning the needed amount to cover 1 m² of surface are mainly produced on Product Stage (A1-A3). Hence, this stage registers the greater impacts values over the entire environmental indicators under study, representing between 98% (Global Warming) and 76% (Acidification) of the total impacts life cycle.

Secondly, module A4 Distribution of the product to customer, shows a slight to moderate environmental contribution over a large part of the assessed indicators, particularly in the case of Acidification, since it registers the maximum value of the stage (20%). On the other hand, module A5 Installation presents a slight contribution over the environmental impacts of the product, with values under 4% in all impact categories.

With reference to Use stage (B), it can be observed an impact with negative value over Global Warming indicator, as a result of the environmental benefits arise from the atmospheric CO₂ capture, which it is produced during the carbonation process of lime contained in the product, once the mortar is applied on installation site. Likewise, this stage does not present an impact contribution over the rest of indicators under study, since the product does not require any type of maintenance nor any matter and energy consumption.

Regarding to End of life stage, module C2 Transport to waste manager shows a negligible environmental contribution over the total impacts of the product life cycle, representing at most 1% in the case of the indicator with the greater value. Finally, module C4 Disposal does not present any impact over product life cycle, since the entire product is recovered as secondary material.















Impact category	A1-A3 Product	A4 Distribution	A5 Installation	B Use	C2 Transport to	C4 Disposal
	stage				waste manager	
Abiotic depletion of resources (Elements)	95,0%	2,3%	2,3%	0%	0,4%	0%
Abiotic depletion of resources (Fossil)	85,3%	11,0%	2,8%	0%	0,9%	0%
Global Warming	97,8%	6,3%	2,8%	-7,4%	0,5%	0%
Ozone layer depletion	81,6%	14,2%	3,0%	0%	1,2%	0%
Photochemical oxidation	86,6%	10,2%	2,9%	0%	0,4%	0%
Acidification	75,7%	20,1%	3,7%	0%	0,4%	0%
Eutrophication	89,9%	6,8%	3,0%	0%	0,3%	0%

Table 7. Potential environmental impacts of the life cycle of 1m² of Graphenstone® MortarFine Premium. In percentage

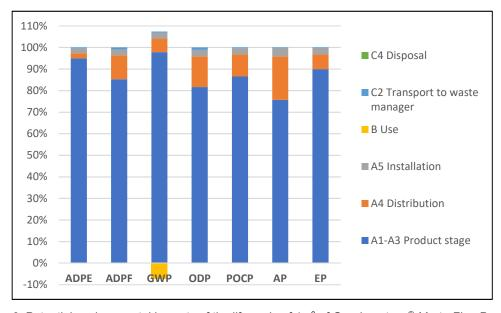


Figure 6. Potential environmental impacts of the life cycle of 1m² of Graphenstone® MortarFine Premium.

CHART CAPTION

ADPE: Abiotic depletion of resources-Elements, ADPF: Abiotic depletion of resources-Fossil, GWP: Global Warming, ODP: Ozone layer depletion, POCP: Photochemical oxidation, AP: Acidification, EP: Eutrophication

















5. Differences regarding previous version of the EPD®

See section 2.4.

6. Verification

CEN standard	EN 15804 served as the core PCR
Product Category Rule	2012:01. Construction products and construction services v 2.3 Sub-PCR-A Mortars applied to a surface
Product Category Rule (CPR) has been verified by	The Technical Committee of the International EPD® System. Chair: Massimo Marino. Contactar vía info@environdec.com
Independent verification of EPD® and data according to ISO 14025: 2010	External verification of EPD®
Third part verifier	Marcel Gómez Ferrer Marcel Gómez Consultoría Ambiental Tlf. 0034630643593 Email: info@marcelgomez.com
Accredited or approved by:	The International EPD System®, Operated by EPD® International AB www.environdec.com Sweden

7. References

- GENERAL PROGRAMME INSTRUCTIONS for Environmental Product Declarations, EPD®.
 v 2.5
- ISO 14025: Environmental labels and declarations-Type III Environmental Declarations-Principles and procedures (2010)
- ISO 14040: Environmental management-Life Cycle Assessment-Principles and framework (2006)
- ISO 14044: Environmental management-Life Cycle Assessment-Requirements and guidelines (2006)
- PCR 2012:01 Construction products and construction services v 2.3
- Sub-PCR-A Mortars applied to a surface
- Requirements for Environmental Product Declarations. MSR 1992:2 Rev 2009). Swedish Environmental Management Council
- UNE-EN 15804:2012+A1:2014 Sostenibilidad en la construcción. Declaraciones Ambientales de Producto





















ANNEX I. Environmental performance of GRAPHENSTONE® Modena

♦ Potential environmental impacts

Indicator	Product Construction stage		Use stage			Module D	TOTAL			
	A1-A3	A4	A5	B1-B7	C1	C2	C3	C4		
Abiotic depletion of resources (Elements) (Kg-eq Sb)	2,56E-05	6,63E-07	5,92E-07	0	Not relevant	1,24E-07	Not relevant	0	MND	2,70E-05
Abiotic depletion of resources (Fossil) (MJ)	6,79E+01	7,49E+00	1,87E+00	0	Not relevant	6,02E-01	Not relevant	0	MND	7,79E+01
Global Warming (kg CO ₂ -eq)	7,57E+00	4,88E-01	1,94E-01	-6,29E-01	Not relevant	4,00E-02	Not relevant	0	MND	7,66E+00
Ozone layer depletion (Kg CFC 11-eq)	4,92E-07	9,15E-08	1,61E-08	0	Not relevant	7,41E-09	Not relevant	0	MND	6,07E-07
Photochemical oxidation (kg ethyene-eq)	1,44E-03	1,70E-04	4,15E-05	0	Not relevant	6,03E-06	Not relevant	0	MND	1,66E-03
Acidification (kg SO ₂ -eq)	1,71E-02	4,56E-03	6,76E-04	0	Not relevant	9,37E-05	Not relevant	0	MND	2,25E-02
Eutrophication (kg PO ₄ ³⁻ eq)	6,81E-03	5,53E-04	1,98E-04	0	Not relevant	2,00E-05	Not relevant	0	MND	7,59E-03

Table 8. Potential environmental impacts of the life cycle of 1m² of Graphenstone® Modena.























♦ Resources use

Indicator		Product stage	Construction stage		Use stage		Module D	TOTAL			
		A1-A3	A4	A5	B1-B7	C1	C2	C3	C4		
Non-renewable	Material resources	0	0	0	0	0	0	0	0	MND	0
resources (MJ)	Energy resources	6,79E+01	7,49E+00	1,87E+00	0	Not relevant	6,02E-01	Not relevant	0	MND	7,79E+01
	Total	6,79E+01	7,49E+00	1,87E+00	0	Not relevant	6,02E-01	Not relevant	0	MND	7,79E+01
Renewable	Material resources	0	0	0	0	0	0	0	0	MND	0
resources (MJ)	Energy resources	6,73E+00	1,51E-01	3,09E-01	0	Not relevant	9,09E-03	Not relevant	0	MND	7,20E+00
	Total	6,73E+00	1,51E-01	3,09E-01	0	Not relevant	9,09E-03	Not relevant	0	MND	7,20E+00
Secondary resources	Material resources	0	0	0	0	0	0	0	0	MND	0
Material (kg) Energy (MJ)	Energy resources (renewable and non-renewable)	0	0	0	0	0	0	0	0	MND	0
Total amount of w footprint) (m ³)	vater (water	2,88E-02	1,56E-03	7,94E-04	0	Not relevant	1,16E-04	Not relevant	0	MND	3,12E-02
Amount of water process (m³)	used in core	0	0	0	0	0	0	0	0	MND	0

Table 9. Use of resources of the life cycle of 1m² of Graphenstone[®] Modena.

























GRAPHENSTONE

THE ORIGINAL AND AUTHENTIC

Other indicators describing waste categories

Indicator	Product stage Construction stage		Use stage			Module D	TOTAL			
	A1-A3	A4	A5	B1-B7	C1	C2	C3	C4		
Hazardous waste (kg)	7,07E-05	4,15E-06	2,11E-06	0	Not relevant	3,63E-07	Not relevant	0	MND	7,74E-05
Non-hazardous waste (kg)	7,16E-01	4,53E-01	1,28E-01	0	Not relevant	2,97E-02	Not relevant	0	MND	1,33E+00
Radioactive waste (kg)	3,23E-04	5,32E-05	1,25E-05	0	Not relevant	4,23E-06	Not relevant	0	MND	3,93E-04
Components for reuse (kg)	0	0	0	0	0	0	0	0	MND	0
Materials for recycling (kg)	0	0	2,70E-01	0	0	0	5,00E+00	0	MND	5,27E+00
Materials for energy recovery (kg)	0	0	0	0	0	0	0	0	MND	0
Exported energy (MJ)	0	0	0	0	0	0	0	0	MND	0

Table 10. Other indicators describing waste categories of the life cycle of 1m² of Graphenstone[®] Modena.























GRAPHENSTONE

THE ORIGINAL AND AUTHENTIC

ANNEX II. Environmental performance of GRAPHENSTONE® MortarBase Premium

♦ Potential environmental impacts

Indicator	Product Construction stage		Use stage	End of life stage					TOTAL	
	A1-A3	A4	A5	B1-B7	C1	C2	C3	C4		
Abiotic depletion of resources (Elements) (Kg-eq Sb)	1,08E-04	2,55E-06	2,28E-06	0	Not relevant	4,95E-07	Not relevant	0	MND	1,13E-04
Abiotic depletion of resources (Fossil) (MJ)	2,23E+02	2,89E+01	5,48E+00	0	Not relevant	2,41E+00	Not relevant	0	MND	2,60E+02
Global Warming (kg CO₂-eq)	2,92E+01	1,88E+00	6,58E-01	-2,20E+00	Not relevant	1,60E-01	Not relevant	0	MND	2,97E+01
Ozone layer depletion (Kg CFC 11-eq)	2,03E-06	3,53E-07	5,30E-08	0	Not relevant	2,97E-08	Not relevant	0	MND	2,46E-06
Photochemical oxidation (kg ethyene-eq)	5,54E-03	6,53E-04	1,34E-04	0	Not relevant	2,41E-05	Not relevant	0	MND	6,35E-03
Acidification (kg SO ₂ -eq)	6,60E-02	1,76E-02	1,93E-03	0	Not relevant	3,75E-04	Not relevant	0	MND	8,59E-02
Eutrophication (kg PO ₄ ³⁻ eq)	2,81E-02	2,13E-03	6,60E-04	0	Not relevant	7,98E-05	Not relevant	0	MND	3,10E-02

 $\textit{Table 11. Potential environmental impacts of the life cycle of } 1\text{m}^2 \textit{ of Graphenstone} \\ \text{@} \textit{MortarBase Premium.}$























♦ Use of resources

Indicator		Product stage	Construction stage		Use stage		Module D	TOTAL			
		A1-A3	A4	A5	B1-B7	C1	C2	C3	C4		
Non-renewable	Material resources	0	0	0	0	0	0	0	0	MND	0
resources (MJ)	Energy resources	2,23E+02	2,89E+01	5,48E+00	0	Not relevant	2,41E+00	Not relevant	0	MND	2,60E+02
	Total	2,23E+02	2,89E+01	5,48E+00	0	Not relevant	2,41E+00	Not relevant	0	MND	2,60E+02
Renewable	Material resources	0	0	0	0	0	0	0	0	MND	0
resources (MJ)	Energy resources	3,09E+01	5,83E-01	8,02E-01	0	Not relevant	3,64E-02	Not relevant	0	MND	3,23E+01
	Total	3,09E+01	5,83E-01	8,02E-01	0	Not relevant	3,64E-02	Not relevant	0	MND	3,23E+01
Secondary resources	Material resources	0	0	0	0	0	0	0	0	MND	0
Material (kg) Energy (MJ)	Energy resources (renewable and non-renewable)	0	0	0	0	0	0	0	0	MND	0
Total amount of w footprint) (m ³)	vater (water	1,22E-01	6,02E-03	2,80E-03	0		4,66E-04		0	MND	1,31E-01
Amount of water process (m³)	used in core	0	0	0	0	0	0	0	0	MND	0

Table 12. Use of resources of the life cycle of 1m² of Graphenstone® MortarBase Premium.





















GRAPHENSTONE

THE ORIGINAL AND AUTHENTIC

♦ Other indicators describing waste categories

Indicator	Product stage	stage Construction stage		Use stage			Module D	TOTAL		
	A1-A3	A4	A5	B1-B7	C1	C2	C3	C4		
Hazardous waste (kg)	3,11E-04	1,60E-05	7,19E-06	0	Not relevant	1,45E-06	Not relevant	0	MND	3,36E-04
Non-hazardous waste (kg)	2,91E+00	1,75E+00	5,00E-01	0	Not relevant	1,19E-01	Not relevant	0	MND	5,28E+00
Radioactive waste (kg)	1,33E-03	2,05E-04	3,63E-05	0	Not relevant	1,69E-05	Not relevant	0	MND	1,59E-03
Components for reuse (kg)	0	0	0	0	0	0	0	0	MND	0
Materials for recycling (kg)	0	0	3,03E-01	0	0	0	2,00E+01	0	MND	2,03E+01
Materials for energy recovery (kg)	0	0	0	0	0	0	0	0	MND	0
Exported energy (MJ)	0	0	0	0	0	0	0	0	MND	0

Table 13. Other indicators describing waste categories of the life cycle of 1m² of Graphenstone® MortarBase Premium.





















