



ENVIRONMENTAL PRODUCT DECLARATION

Forged steel products manufactured via electric arc furnace



BASED ON

PCR 2015:03 - Basic Iron or steel products & special steels, except construcion steel products - version 2.0 CPC code 4114 and 412 ISO 14025:2010 REGISTRATION NUMBER

S-P-04355

REGISTRATION DATE

REFERENCE YEAR

202


VALID UNTIL

026/08/05









ABOUT THE COMPANY

COMPANY PROFILE

NLMK Group is the largest integrated steelmaker in Russia and one of the most efficient in the world.

NLMK Group's steel products are used in various industries, from construction and machine building to the manufacturing of power-generating equipment and offshore wind turbines.

NLMK operates production facilities in Russia, Europe and the United States. The Company's steel production capacity exceeds 18 m t per year¹.

NLMK has a highly competitive cash cost among global manufacturers and one of the highest profitability levels in the industry. In 2019, the Company generated \$10.6 bn in revenue and \$2.6 bn in EBITDA. Net debt/EBITDA stood at 0.7x. The Company has investment grade credit ratings from S&P, Moody's, Fitch and Expert RA.

NLMK's ordinary shares with a 18.6% free-float are traded on the Moscow Stock Exchange (ticker 'NLMK') and its global depositary shares are traded on the London Stock Exchange (ticker 'NLMK:LI'). The Company's share capital is divided into 5,993,227,240 shares with a par value of RUB 1.

¹ Without overhauls at the Lipetsk site



PRODUCT INFORMATION

CONTENT DECLARATION



OBJECT OF THIS EPD® IS THE FAMILY OF STEEL FORGED PRODUCED VIA EAF TECHNOLOGY. **2 DIFFERENT PRODUCTS ARE COVERED IN THIS DOCUMENT:**

Unalloyed steel forged

Alloyed steel forged

PRODUCT DESCRIPTION

The declared unit is 1 tonne (1000 kg) of steel ingots produced in NLMK Italian plant located in Verona. With respect to alloying content, the products represent an average from the site. The average consists of different steel qualities with alloying content varying according to the Content declaration reported at page 7. NLMK ingots produced in Verona are available in dimensions between 130-1400 mm, and characterized by close tolerances, excellent straightness as well as roundness, good surfaces and low decarburization. This makes them ideally suited for forging and machining.

Main inputs to the steel making are scrap, alloys, coal, electrodes, fuels, oxygen and other ancillary elements. Scrap is melted in the electric arc furnace, alloyed in the ladle furnace and casted. Steel is then ready for being forged and to undergo thermal treatments according to customer needs. Major additional processes include waste and slag handling and treatment of water and air.

(*)Recycled material: the recycled steel scrap contents in the unalloyed and alloyed ingots accounts for 53% and 50% respectively. All recycled steel scrap used is assumed to be post-consumer scrap.

Additional iron from primary pig iron is used to obtain the above reported iron shares.

Steel products are considered as articles under the European Regulation (EC) 1907/2006, concerning the Registration, Evaluation, Authorization and Restriction of Chemicals (REACH).

All intentionally added alloying elements in NLMK Verona products with the exception of nickel are not classified as hazardous. Nevertheless, there are certain substances covered by European and national chemical legislation and lists (REACH Annex XIV and XVII, RoHS-directive (2011/65/EC) Annex II and Global Automotive Declarable Substance List ("GADSL")) that cannot physically be measured in steel and others that are difficult to measure due to being present in very low levels.

The alloying elements in NLMK Verona steel are firmly bonded in its chemical matrix. Due to this bonding and to the presence of a protective oxide film the release of any of the constituents is very low and negligible when the steel is used appropriately.

PACKAGING

Distribution packaging: not applicable **Consumer packaging:** not applicable




SCOPE AND TYPE OF EPD

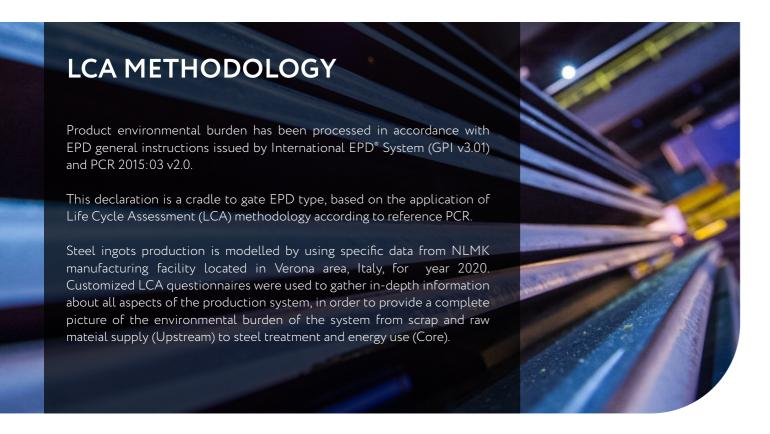
GEOGRAPHICAL SCOPE: Global

SOFTWARE: Simapro 9.1.1.1 **DATABASE:** Ecoinvent 3.6

DECLARED UNIT: 1 tonne of thermally treated steel forged at factory gate

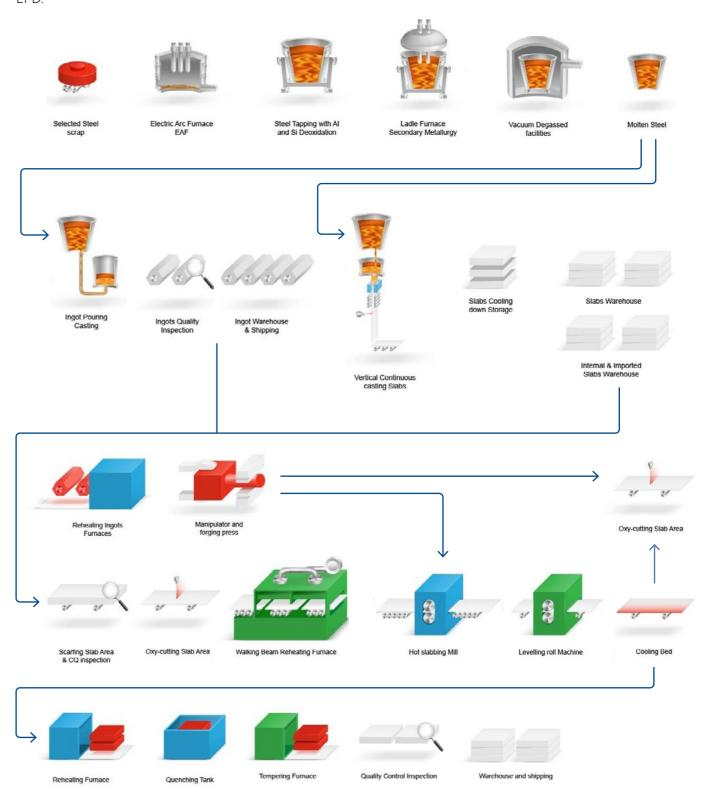
THE LCA STUDY INCLUDES ALL THE PROCESSES ACCORDING TO PCR 2015:03





PRODUCTION PROCESS

NLMK Verona specializes in the production of forged blocks from plastic moulds and is now one of the largest producers on the market. The approach of NLMK Verona is focused on the production and delivery of high-quality steel within a thickness range from 15 mm up to 1200 mm. The production flowchart is reported below. Please note this is the whole production process of NLMK Verona: some parts of the process may not be involved in the manufacturing of products covered by this FPD.





ENVIRONMENTAL PERFORMANCE

The detailed environmental performance (in terms of use of resources, waste generation, potential environmental impacts) is presented for the two phases required by reference PCR:

UPSTREAM PROCESS, CORE PROCESS

According to PCR 2015:03 the values in the Total column are the sum of columns related to Upstream and Core modules

DECLARED UNIT (D.U.)

1 ton of thermally treated forged steel products at factory gate with variable chemistry and treatments



ENVIRONMENT	TAL IMPACTS			Una	Unalloyed forged	
PARAMETER		UNIT	UPSTREAM	CORE	TOTAL	
	Fossil	kg CO ₂ eq	5,07E+02	1,51E+03	2,01E+03	
Global Warming	Biogenic	kg CO ₂ eq.	5,13E-01	4,87E-01	1,00E+00	
Potential (GWP)	Land use and land trasformation	kg CO ₂ eq.	9,19E-01	2,11E-01	1,13E+00	
	TOTAL	kg CO ₂ eq.	5,08E+02	1,51E+03	2,02E+03	
Acidification Potential (AP)		kg SO ₂ eq.	2,19E+00	3,03E+00	5,22E+00	
Eutrophication Potent	Eutrophication Potential (EP)		2,73E-01	3,08E-01	5,81E-01	
Photochemical Ozone Creation Potential (POCP)		kg NMVOC eq.	2,34E+00	2,17E+00	4,51E+00	
Abiotic Depletion Potential - Elements (ADPE)		kg Sb eq.	9,95E-04	5,30E-04	1,52E-03	
Abiotic Depletion Potential - Fossil Fuels (ADPF)		MJ, net calorific value	7,47E+03	2,42E+04	3,17E+04	
Water Scarcity Potential (WDP)		m³ eq	8,27E+01	2,87E+02	3,70E+02	

USE OF RESOURCES				Unal	Unalloyed forged	
PARAMETER		UNIT	UPSTREAM	CORE	TOTAL	
	Use as energy carrier	MJ, net calorific vakue	6,32E+02	9,52E+02	1,58E+03	
Primary Energy Resources (PERE)	Used as raw materials	MJ, net calorific vakue	0,00E+00	0,00E+00	0,00E+00	
Kenewable	TOTAL	MJ, net calorific vakue	6,32E+02	9,52E+02	1,58E+03	
Primary energy resources (PENRE) Not Renewable	Use as energy carrier	MJ, net calorific vakue	8,19E+03	2,66E+04	3,48E+04	
	Used as raw materials	MJ, net calorific vakue	0,00E+00°	7,35E+00	7,35E+00	
	TOTAL	MJ, net calorific vakue	8,19E+03	2,66E+04	3,48E+04	
Secondary Material (SM)		kg	1,47E+03	0,00E+00	1,47E+03	
Renewable Secondary Fuels (RSF)		MJ, net calorific value	0,00E+00	0,00E+00	0,00E+00	
Non - Renewable Secondary Fuels (NRSF)		MJ, net calorific value	0,00E+00	0,00E+00	0,00E+00	
Net Use of Fresh Water (NUFW)		m³ eq	3,98E+00	8,06E+00	1,20E+01	

^{*}The trapped carbon in the steel is in such minimal quantity that is not relevant

WASTE PRODUCTION AND OUT	Una	Unalloyed forged		
IMPACT CATEGORY	UNIT	UPSTREAM	CORE	TOTAL
Hazardous Waste Disposed (HWD)	kg	0,00E+00	1,78E+01	1,78E+01
Non-Hazardous Waste Disposed (NHWD)	kg	0,00E+00	1,01E+02	1,01E+02
Radioactive Waste Disposed (RWD)	kg	0,00E+00	0,00E+00	0,00E+00
Components for Re-Use (CRU)	kg	0,00E+00	0,00E+00	0,00E+00
Material for Recycling (MFR)	kg	0,00E+00	2,27E+02	2,27E+02
Materials for Energy Recovery (MER)	kg	0,00E+00	0,00E+00	0,00E+00
Exported Energy Electricity (EEE)	MJ	0,00E+00	0,00E+00	0,00E+00
Exported Energy Thermal (EET)	MJ	0,00E+00	0,00E+00	0,00E+00



ENVIRONMENTAL PERFORMANCE

The detailed environmental performance (in terms of use of resources, waste generation, potential environmental impacts) is presented for the two phases required by reference PCR:

UPSTREAM PROCESS, CORE PROCESS

According to PCR 2015:03 the values in the Total column are the sum of columns related to Upstream and Core modules

DECLARED UNIT (D.U.)

1 ton of thermally treated forged steel products at factory gate with variable chemistry and treatments



ENVIRONMENT	AL IMPACTS				Alloyed forged	
PARAMETER		UNIT	UPSTREAM	CORE	TOTAL	
	Fossil	kg CO ₂ eq	6,50E+02	1,50E+03	2,15E+03	
Global Warming	Biogenic	kg CO ₂ eq.	7,84E-01	4,96E-01	1,28E+00	
Potential (GWP)	Land use and land trasformation	kg CO ₂ eq.	1,01E+00	2,05E-01	1,22E+00	
	TOTAL	kg CO ₂ eq.	6,52E+02	1,50E+03	2,16E+03	
Acidification Potential (AP)		kg SO ₂ eq.	1,01E+01	3,01E+00	1,31E+01	
Eutrophication Potential (EP)		kg PO ₄ ³ eq.	4,33E-01	3,07E-01	7,40E-01	
Photochemical Ozone Creation Potential (POCP)		kg NMVOC eq.	4,00E+00	2,16E+00	6,16E+00	
Abiotic Depletion Potential - Elements (ADPE)		kg Sb eq.	2,33E-01	5,30E-04	2,34E-01	
Abiotic Depletion Potential - Fossil Fuels (ADPF)		MJ, net calorific value	9,27E+03	2,41E+04	3,34E+04	
Water Scarcity Potential (WDP)		m³ eq	1,18E+02	2,85E+02	4,04E+02	

USE OF RESOURCES				All	Alloyed forged	
PARAMETER		UNIT	UPSTREAM	CORE	TOTAL	
	Use as energy carrier	MJ, net calorific vakue	1,17E+03	9,59E+02	2,13E+03	
Primary Energy Resources (PERE) Renewable	Used as raw materials	MJ, net calorific vakue	0,00E+00	0,00E+00	0,00E+00	
Kenewable	TOTAL	MJ, net calorific vakue	1,17E+03	9,59E+02	2,13E+03	
	Use as energy carrier	MJ, net calorific vakue	1,02E+04	2,66E+04	3,67E+04	
Primary energy resources (PENRE)	Used as raw materials	MJ, net calorific vakue	0,00E+00°	7,35E+00	7,35E+00	
Not Renewable	TOTAL	MJ, net calorific vakue	1,02E+04	2,66E+04	3,67E+04	
Secondary Material (SM)		kg	1,45E+03	0,00E+00	1,45E+03	
Renewable Secondary Fuels (RSF)		MJ, net calorific value	0,00E+00	0,00E+00	0,00E+00	
Non - Renewable Secondary Fuels (NRSF)		MJ, net calorific value	0,00E+00	0,00E+00	0,00E+00	
Net Use of Fresh Water (NUFW)		m³ eq	4,99E+00	8,10E+00	1,31E+01	

^{*}The trapped carbon in the steel is in such minimal quantity that is not relevant

WASTE PRODUCTION AND OUT	All	Alloyed forged		
IMPACT CATEGORY	UNIT	UPSTREAM	CORE	TOTAL
Hazardous Waste Disposed (HWD)	kg	0,00E+00	1,78E+01	1,78E+01
Non-Hazardous Waste Disposed (NHWD)	kg	0,00E+00	1,01E+02	1,01E+02
Radioactive Waste Disposed (RWD)	kg	0,00E+00	0,00E+00	0,00E+00
Components for Re-Use (CRU)	kg	0,00E+00	0,00E+00	0,00E+00
Material for Recycling (MFR)	kg	0,00E+00	2,27E+02	2,27E+02
Materials for Energy Recovery (MER)	kg	0,00E+00	0,00E+00	0,00E+00
Exported Energy Electricity (EEE)	MJ	0,00E+00	0,00E+00	0,00E+00
Exported Energy Thermal (EET)	MJ	0,00E+00	0,00E+00	0,00E+00





CALCULATION RULES

The environmental burden of the product has been calculated according to GPI v 3.01 and PCR 2015:03 v 2.0. This declaration is a cradle to gate EPD type, based on the application of Life Cycle Assessment (LCA) methodology to the whole lifecycle system.

In the whole LCA model, infrastructures and production equipments are not taken into account.

Steel ingots were modelled by using specific data from NLMK manufacturing facility (Vallese di Oppeano, VR, Italy) for year 2020.

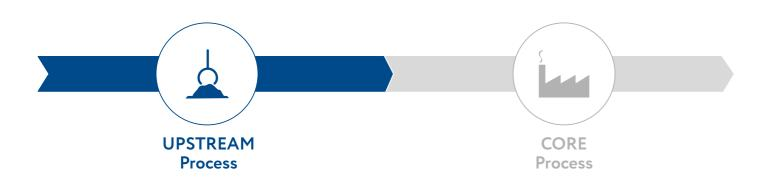
Customized LCA questionnaires were used to gather indepth information about all aspects of the production system (for example, raw materials contents and specifications, pre treatments, process efficiencies, air and water emissions, waste management), in order to provide a complete picture of the environmental burden of the system.

According to ISO 14040 and 14044, allocation is avoided whenever possible by dividing the system into sub-systems. When allocation cannot be avoided physical properties are used to drive flow analysis.

Data quality has been assessed and validated during data collection process. According to reference PCR the applied cut-off criterion for mass and energy flows is 1% of the gross environmental impact.


EPD®

SYSTEM BOUNDARIES UPSTREAM





SYSTEM BOUNDARIES CORE





FORGING PROCESS

THERMAL TREATMENT



ADDITIONAL ENVIRONMENTAL INFORMATION

- **1.** NLMK Verona plant is equipped with prevention and reduction systems for air emissions, a recirculating loop cooling to minimize water consumption and a waste management plan to prevent and reduce waste generation.
- **2.** EAF primary and secondary dedusting achieve an efficient extraction of all emission sources by using direct off-gas extraction and total building evacuation, with subsequent dedusting by means of a bag filter
- **3.** Prevention and reduction of (PCDD/F) and (PCB) emissions by using the combination of the following techniques:
- · use of clean scrap
- · appropriate rapid quenching of the EAF off-gas
- · final dedusting with a bag filter.
- **4.** Minimization of water consumption by using a recirculating loop cooling system with purge recovery. Removal of solids by sedimentation or filtration, removal of oil with skimming devices.
- **5.** NLMK Verona has a radiation monitoring of scraps and raw materials by means of detection equipment installed at the weighing post. Often, with random criteria, our operators detect the truck of scrap with manual equipment.
- **6.** NLMK Verona has a closed loop recirculating system for industrial water. Filtering and oil separation allow water reuse, water consumption is therefore limited to evaporation.
- 7. NLMK Verona is continuously aiming to improve its process and product environmental performance. The ISO 14001:2015 compliant Environmental Management System main goals are: periodic renovation of air and water emission systems continuous improvement of installed monitoring systems periodic training and communication for the operators on environmental management.
- **8.** NLMK Verona has a steel scrap yard for scraps feeding the EAF. The area is completely paved and covered. Steel scraps are here separated in different classes to allow the most efficient charge bucket preparation.
- **9.** NLMK Verona plant has been implemented a climate strategy with the aim of achieving international goals of current climate change mitigation. The main contribution of industrial activities to climate change (in particular for steel production) is related to CO_2 emissions, wich are being monitored and mitigated in Verona plant. Since 2006, the plant is involved in the application field of 2003/87/CE Directive, so in common trading system of greenhouse gases emission quotes (EU-ETS Emission Trading System), monitoring and sharing greenhouse gases emissions as reported in Regulation UE 601/2012.

REFERENCES

ISO 14040:2021 and 14044:2021 standards series

ISO 14025:2010

General Programme Instructions for the International EPD® System, version 3.01, 2019-09-18

PCR 2015:03 - Basic Iron or steel products & special steels, except construction steel products, version 2.0, 2020-03-27

Life Cycle Assessment (LCA) applied to steel products manufactured with EAF technology - project report

