

### Environmental Product **Declaration**

In accordance with ISO 14025 and EN 15804:2012+A2:2019

# **Tubular Piles**

# **MAZLUM STEEL PIPES**



PROGRAMME The International EPD® System www.environdec.com

EPD Turkey www.edpturkey.org PROGRAMME OPERATOR EPD International AB & EPD Turkey

EPD REGISTIRATION NUMBER S-P-04480 **PUBLICATION DATE** 2021-09-03

**VALID UNTIL** 2026-09-02





An EPD should provide current information and may be updated if conditions change. The stated validity is therefore subject to the continued registration and publication at: **environdec.com** 



# **Programme Information**

#### > Programme Information

Programme	The International EPD <sup>®</sup> System
Address	EPD International AB Box 21060 SE-100 31 Stockholm, Sweeden
Website	www.environdec.com
E-mail	info@environdec.com

#### Information about verification and reference PCR:

CEN standard EN 15804 serves as the Core Product Category Rules (PCR)										
<b>Product category rules (PCR)</b> PCR 2019:14 Construction products (EN 15804:A2) Version 1.1										
<b>PCR review was conducted by</b> The Technical Committee of the International EPD® System. See www.environdec.com/TC for a list of members. Review chair: Claudia A. Peña, University of Concepción, Chile. The review panel may be contacted via the Secretariat www.environdec.com/contact.										
Independent third-party verification of the declaration and data, according to ISO 14025:2006:										
Third party verifierApproved byVladimír Kočí, PhDInternational EPD System Technical Commiee, supported by the Secretariat										
Procedure for follow-up of data during EPD validity involes third party verifier:										
Yes Vo										
> LCA Study & EPD Design Conducted by										
Semtrio Sustainability Consulting BUDOTEK Teknopark, No 4/21 Umraniye / Istanbul Turkey www.semtrio.com										

**Mazlum Steel Pipes**. has the sole ownership, liability, and responsibility for the EPD.

EPDs within the same product category but from different programmes may not be comparable.EPDs of construction products may not be comparable if they do not comply with EN 15804. For further information about comparability, see EN 15804 and ISO 14025.

## **Company Information**

#### **> Owner of the EPD**

**Mazlum Mangtay Boru Sondajcılık İnş. Tarım Ürünleri San. Tic. A.Ş.** Adana Hacı Sabancı OSB İstiklal Caddesi No: 10 Sarıçam - Adana / Turkey **Contact** Güney Demir guney.demir@mazlumboru.com.tr

# Mazlum Steel Pipes, which has the highest standard in the sector with its capacity to make polyethylene coating between 219 mm and 3600 mm diameter, fully complies with the European Union and World Environmental Protection standards.

Mazlum Steel Pipes started as a Water Drilling Company in the 1950's by Mr. Mazlum Mangtay who was one of the most influental people in this sector. After struggling to procure reliable pipes for drilling, the decision was made in 1987 to start producing our own drilling pipes.

After securing a reasonable Market share in the steel pipes sector, the Management decided to implement new technologies and started producing spirally submerged double arc welded steel pipes, becoming one of the Market leaders in this sector. In June 2010 the company moved its factory from 12.000 m<sup>2</sup> facility to a new one in Adana Organize Industrial Area just outside the city. The new **36.000 m<sup>2</sup> facility** includes an area dedicated for polyethylene coating along with all other necessary production stations.

Moreover the addition of a third line machine has made it one of Turkey's most sought-after companies. The new factory has almost doubled the company's production with an **annual capacity now reaching 80.000 tons**, meeting Turkish and international standards.

Mazlum Mangtay, Co. started out as a local family company in Adana and has grown to become one of most established corporations in Turkey and abroad while being *enterprising, innovative and always making customer satisfaction its goal*.

Mazlum Steel Pipes, proving its reliability at Turkey and abroad by always offering the best products as one of the leading companies in the sector with its continuous investments over the years, continues to strengthen, grow, and add value to our country by exporting 60% of its production to more than 40 countries.







**Ürünleri San. Tic. A.Ş.** Adana Hacı Sabancı OSB İstiklal Caddesi No: 10 Sarıçam - Adana / Turkey



#### > Production

6

Spiral welded steel pipes are used in many different fields; water distribution lines, natural gas distribution lines, steel structures, industrial pipe networks, compressed air lines, transportation of high temperature water, oil pipelines, foundation piles, drilling wells, hydroelectric power plant projects, shipyard and port piles.

Hot rolled coils supplied from Turkey and abroad, after being formed by cold forming in spiral form, are welded internally and externally as single or tandem with the latest technology submerged arc welding method. Before forming, welding mouths are opened in different sizes depending on the thickness of the band edges automatically. This process not only ensures the welding quality and penetration, but also eliminates the band edge defects. Dimensional and visual controls are carried out continuously during forming and submerged arc welding processes. The online ultrasonic device on the machine checks for possible welding errors.

After production and control, the pipes are automatically cut with plasma to the desired length according to the customer's request, taking into account the relevant specifications and standard requirements. Mazlum Çelik Boru manufactures spiral pipes at a level that meets the requirements of national and international standards such as API, Gost-R, DIN, ASTM, BS, EN, UNI, and can produce with different materials from S235JR quality to API 5L X70M PSL2 quality.

Production is carried out according to;

- During surface preparation, ISO 8501-1, ISO 8501-2, and ISO 8501-3 standards
- For polyethylene coating; TS 5139, EN 10288, DIN 30670, UNI 9099, NFA 49710 AWWA C-215 standards
- For Polypropylene Coating, DIN 30678, NFA 49711 standards
- For polyurethane coating, AWWA C-222 , EN 10290 standards
- In Epoxy Coating; EN 10289, AWWA C-210, NFA 49709 standards.

Depending on production standards and customer requirements, weld seams are controlled by 100% ultrasonic and X-Ray film radiography methods. Spiral Welded Steel Pipes are subjected to 100% tightness test in hydrotest device, depending on the production standard.





#### Specifications

- High strength
- High impact and pressure resistance
- High carrying capacity
- Stabilility
- Long life
- Elasticity
- Formability
- Low maintanence cost
- Environment-friendly
- Cost-effective

**Production Range** Ø 219.1 mm - Ø 3810 mm (8 5/8" - 150")


Wall Thickness 4 mm - 28 mm (0.157" - 1.10")

**Pipe Length** 4 m - 16 m (Special production up to 46 m)

### **Product Information**

#### > Product Name

Tubular Piles



Tubular piles are total engineering solutions. The design, production, installation and quality assurance that are a part of each steel pile combine to eliminate guesswork and produce a known, reliable and cost effective product that can accommodate a wide variety of subsurface conditions. Tubular piles are usually the most cost effective deep foundation solution. You pay only for what you need. There are no hidden extra costs or added expenses for site clean-up. Mazlum Steel Pipes produces wide variety of materials and shapes available for piling, allowing them to be driven by modern hammers to increased working loads thus requiring fewer piles per project, resulting in substantial savings in foundation costs.

Materials used for steel pipe piles are general structural steels that are in accordance with SFS 200. Where a high structural capacity of the pile is required the amount of steel in pipes can be reduced by using a high strength steel, as pipe steels X60 and X70 in accordance with standard API 5L. The main piling pipe norms we are producing accordingly are EN 10219-1, ASTM A 252. For your off-shore port berth projects please advise us for determining your technical (material, size etc.) requirements. Connecting our steel pipes to sheet piles: C6 interlocks or with C9 Related to tubular piling pipes, for your Combined Wall (Combi-Wall) applications, we are in position to manage applications of C6 and C9 interlock welding operations.

#### **Mobile, On-Site Production**

In time we are introduced with projects with a very big disadvantage of transportation costs due to difficulties in accessing the site area or the distance resulting very high freight charges. To overcome this issue we studied the example applications, and considering what the contractors requires, we focused on and invested on the concept; Mobile Production whose also called On-site production. Through this concept method of production we mobilized some of our production lines, managed in re-constructing those units as transferable, movable and re-installable.

#### **Usage Areas**

- Foundation Piles
- Steel Structures
- Compressed Air Line Pipes
- Shipyard and Harbor Pile

### > Technical Specifications

Production Standards	Steel Grades
API 5L	L175/A25, L175P/A25P, L210/A, L245/B, L290/X42, L320/X46, L390/X56, L415/X60, L450/X65, L485/X70, L245R/BR, L290R/X42R, L320N/X46N, L360N/X42N, L390N/X56N, L245N/BN, L290N/X42N, L320Q/X46Q, L360Q/X52Q, L390Q/X56Q, L245Q/BQ, L290Q/X42Q, L320M/X46M, L360M/X52M, L390M/X56M, L245M/BM, L290M/X42M, L415N/X60N, L450Q/X65Q, L485Q/Z70Q, L415Q/X60Q, L450M/X65M, L485M/X70M, L415M/X60M
EN 10219-1	S235JRH, S275J0H, S275J2H, S275NH, S275NLH, S355JOH, S355J2H, S355K2H, S355NH, S355NLH, S460NH, S460NLH, S420, S460, X60, X65, X70
ASTM A53	Grade A, Grade B
ASTM A252	Grade 1, Grade 2, Grade 3
EN 1090-2	L175/A25, L175P/A25P, L210/A, L245/B, L290/X42, L320/X46, L390/X56, L415/X60, L450/X65, L485/X70, L245R/BR, L290R/X42R, L320N/X46N, L360N/X42N, L390N/X56N, L245N/BN, L290N/X42N, L320Q/X46Q, L360Q/X52Q, L390Q/X56Q, L245Q/BQ, L290Q/X42Q, L320M/X46M, L360M/X52M, L390M/X56M, L245M/BM, L290M/X42M, L415N/X60N, L450Q/X65Q, L485Q/Z70Q, L415Q/X60Q, L450M/X65M, L485M/X70M, L415M/X60M, S235JRH, S275J0H, S275J2H, S275NH, S275NLH, S355JOH, S355J2H, S355K2H, S355NLH, S355NLH, S460NLH, S460NLH, S420, S460

#### LCA Information

#### **Declared unit**

1 tonne (1000kg) of fabricated steel product manufactured in Adana facility (TR).

#### **Reference service life**

Not applicable

10

#### **Time representatives**

The production data in this LCA study represents the period of 1<sup>st</sup> January 2020 and 31<sup>st</sup> December 2020.

#### Database(s) and LCA software used

Simpro v9.2 and Ecoinvent v3.7.

#### **Description of system boundaries**

Cradle to gate (A1-3) with options, modules C1-C4, module D.

#### Data quality and data collection

According to EN 15804:2012+A2:2019 specific data was used for module A3 (Processes the manufacturer has influence over) and was gathered from Mazlum Boru Adana plant. Specific data includes actual product weights, amounts of raw materials used, product content, energy consumption, transport figures, water consumption and amounts of wastes. For A1 and A2 modules, according to EN 15804:2012+A2:2019, generic data was applied and was obtained from Ecoinvent v3.7.

#### Allocation

Mass allocation has been applied for preconsumer recycled materials according to EN 15804:2012+A2:2019.

#### **Cut-off rules**

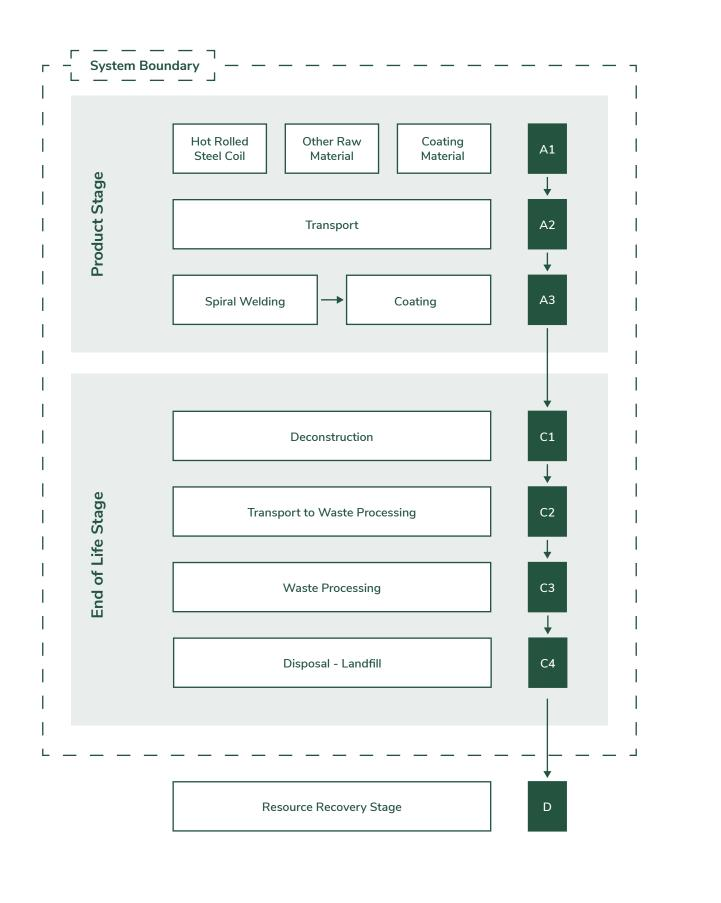
Life Cycle Inventory data for a minimum of 99% of total inflows to the three life cycle stages have been included and a cut-off rule of 1% regarding energy, mass and environmental relevance was applied. Impacts caused by treatment operations have been calculated lower than 1% environmental relevance.

#### Modules declared, geographical scope, share of specific data (in GWP-GHG indicator) and data variation

	Product Stage		Product Stage Construction Process Stage				Use Stage					End Of Life Stage			Resource Recovery Stage		
	Raw material supply	Transport	Manufacturing	Transport from the gate to the site	Assembly	Use	Maintanence	Repair	Replacement	Refurbishment	Operaitional energy use	Operational water use	De-construction	Transport	Waste processing	Disposal	Reuse - Recovery - Recycling Potential
MODULES	A1	A2	A3	A4	A5	B1	B2	B3	B4	В5	B6	B7	C1	C2	С3	C4	D
Module declared	х	х	х	ND	ND	ND	ND	ND	ND	ND	ND	ND	х	х	х	х	x
Geography	TR	TR	TR	-	-	-	-	-	-	-	-	-	GLO	GLO	GLO	GLO	GLO
Specific data used		>99.5%		-	-	-	-	-	-	-	-	-	-	-	-	-	
Variation- products	Not Relevant		-	-	-	-	-	-	-	-	-	-	-	-	-		
Variation-sites	No	ot Releva	ant	-	-	-	-	-	-	-	-	-	-	-	-	-	

X = Declared; ND = Not Declared

### » System Diagram



#### > Description of Declared Modules

#### A1 - Raw Materials Supply

This stage takes into account raw material extraction, processing and energy used in the production process.

#### A2 - Transport to the Manufacturer

This stages include transportation of the raw materials from supplier to factory gate. Transportation types are considered as seaway, road, railroad, etc.

#### A3 - Manufacturing

This stage includes energy and water consumption during the manufacturing process. Additionally, packaging materials are covered by this stage. Followed production processes are as;

- Spiral Welding
- Coating

12

#### C1 - De-construction

The dismantling of steel pipe has a very low impact considering the impact throughout the life of the installation. It is assumed that, in C1 module, same electricity and diesel is consumed as during the construction installation of steel pipe.

#### **C2** - Transport to Waste Processing

An average distance of 100km has been assumed for the transport to recycling facility. Transport is calculated on the basis of a scenario with the parameters described in the table below.



\*Technology is euro 5

### C3 - Waste Processing for Reuse, Recovery and/or Recycling

The material and energy expenses required for Module C3 are negligible. It is assumed that there is no sorting or processing required for steel pipes.

#### C4 - Final Disposal

100% of used product after the lifetime will be collected and recycled into the manufacturing system. It is assumed that 5% of the product is lost during deconstruction and 95% is reached to recycling system. The recycling rate of steel products is assumed to be 95% based on Annex C of the Product Environmental Footprint Guidance of European Commission.

#### D - Reuse, Recovery or Recycling Potential

Scrap inputs to the production stage are substracted from scrap to be recycled at end of life in order to obtain the net scrap output from the product system. This remaining net scrap is then delivered to recycling process. Module D reports the environmental aspects of recycled scrap generated at the end of life minus that used at the production stage.

#### Information on Which Life Cycle Stages Are Not Considered

This EPD only covers the Cradle to Gate A1-3, C1-4 and D stages because other stages are very dependent on particular scenarios and are better developed for specific building or construction works.



### > Content Declaration

Content declaration of 1000kg of Tubular Piles							
Material	Share						
Hot rolled steel coil	100%						
Renewable material	0%						
Biogenic carbon	0%						

# **Environmental Performance**

#### **Potential Environmental Impact** Mandatory Indicators According to EN 15804

Results for 1000kg of Tubular Piles											
Indicator	Unit	A1:A3	С1	C2	C3	C4	D				
GWP-fossil	kg $CO_2$ eq	1742	1.36	9.05	0	0.271	-984				
GWP-biogenic	$kg CO_2 eq$	13.8	0.033	0.019	0	0.001	-7.89				
GWP-luluc	kg CO <sub>2</sub> eq	2.24	0.002	0.003	0	7.37E-05	-0.883				
GWP-total	$kg CO_2 eq$	1758	1.39	9.07	0	0.272	-993				
ODP	kg CFC 11eq	1.11E-04	7.66E-08	2.13E-06	0	1.12E-07	-6.08E-05				
АР	mol H+ eq	8.28	0.007	0.037	0	0.003	-4.60				
EP-Freshwater	kg PO43- eq	1.12	0.001	0.005	0	3.44E-04	-0.639				
	kg P eq	0.105	9.89E-05	6.50E-05	0	2.86E-06	-0.058				
EP-Marine	kg N eq	2.02	0.001	0.011	0	8.89E-04	-1.16				
EP-Terrestrial	kg N eq	18.2	0.013	0.126	0	0.010	-10.3				
РОСР	kg NMVOC eq	7.34	4.78E-03	0.041	0	0.003	-4.25				
ADP-minerals & metals*	kg Sb eq	0.013	9.81E-06	2.12E-05	0	6.07E-07	-8.04E-03				
ADP-fossil*	MJ	20812	20.1	141	0	7.60	-11721				
WDP	m <sup>3</sup>	852	1.06	0.466	0	0.342	-500				

**GWP-fossil** = Global Warming Potential fossil fuels; **GWP-biogenic** = Global Warming Potential biogenic; **GWP-luluc** = Global Warming Potential land use and land use change; **ODP** = Depletion potential of the stratospheric ozone layer; **AP** = Acidification potential, Accumulated Exceedance;

**EP-freshwater** = Eutrophication potential, fraction of nutrients reaching freshwater end compartment; **EP-marine** = Eutrophication potential, fraction of nutrients reaching marine end compartment; **EP-terrestrial** = Eutrophication potential, Accumulated Exceedance; **POCP** = Formation potential of tropospheric ozone; **ADP-minerals&metals** = Abiotic depletion potential for non-fossil resources; **ADP-fossil** = Abiotic depletion for fossil resources potential; **WDP** = Water (user) deprivation potential, deprivation-weighted water consumption


\* Disclaimer: The results of this environmental impact indicator shall be used with care as the uncertainties of these results are high or as there is limited experience with the indicator.

#### > Potential Environmental Impact Additional Mandatory and Voluntary Indicators

	Results for according to PCR2019:14 for 1000kg of Tubular Piles											
Indicator	Unit	A1:A3	C1	C2	C3	C4	D					
GWP-GHG <sup>1</sup>	kg CO <sub>2</sub> eq	1689	1.30	8.97	0	0.267	-952					
Results for according to EN 15804+A2 for 1000kg of Tubular Piles												
РМ	[disease inc]	1.38E-04	4.13E-07	8.15E-07	0	5.01E-08	-8.11E-05					
IRP	[kBq U235 eq]	66.9	0.117	0.619	0	0.031	-39.3					
ET-freshwater	[CTUe]	49392	32.7	108	0	4.78	-29556					
HT-cancer	[CTUh]	2.62E-05	3.79E-08	3.35E-09	0	1.42E-10	-1.61E-05					
HT-non-cancer	[CTUh]	5.01E-05	3.37E-08	1.17E-07	0	2.98E-09	-3.01E-05					
SQP	[pt]	7793	5.10	162	0	16.0	-4305					

🗧 GWP-GHG = Global Warming Potential total excl. biogenic carbon following IPCC AR5 methodology; IRP = Ionizing radiation, human health;

**ET-freshwater** = Eco-toxicity (freshwater); **HT-cancer** = Human toxicity, cancer effects; **HT-non-cancer** = Human toxicity, non-cancer effects; **SQP** = Potential soil quality index (SQP)



1 The indicator includes all greenhouse gases included in GWP-total but excludes biogenic carbon dioxide uptake and emissions and biogenic carbon stored in the product. This indicator is thus equal to the GWP indicator originally defined in EN 15804:2012+A1:2013.

#### **> Use of Resources**

Results for 1000kg of Tubular Piles											
Indicator	Unit	A1:A3	C1	C2	C3	C4	D				
PERE	MJ	1816	2.35	1.72	0	0.061	-966				
PERM	MJ	0	0	0	0	0	0				
PERT	MJ	1816	2.35	1.72	0	0.061	-966				
PENRE	MJ	22110	21.2	150	0	8.07	-12427				
PENRM	MJ	0	0	0	0	0	0				
PENRT	MJ	22110	21.2	150	0	8.07	-12427				
SM	kg	1047	0	0	0	0	0				
RSF	MJ	0	0	0	0	0	0				
NRSF	MJ	0	0	0	0	0	0				
FW	m <sup>3</sup>	83.6	0.166	0.109	0	0.011	-46.7				

**PERE** = Use of renewable primary energy excluding renewable primary energy resources used as raw materials; **PERM** = Use of renewable primary

energy resources used as raw materials; **PERT** = Total use of renewable primary energy resources; **PENRE** = Use of non-renewable primary energy

Acronyms excluding non-renewable primary energy resources used as raw materials; **PENRM** = Use of non-renewable primary energy resources used as raw materials; **PENRT** = Total use of non-renewable primary energy resources; **SM** = Use of secondary material; **RSF** = Use of renewable secondary fuels; **NRSF** = Use of non-renewable secondary fuels; **FW** = Use of net fresh water



### **> Waste Production**

Results for 1000kg of Tubular Piles										
Indicator	Unit	A1:A3	C1	C2	C3	C4	D			
Hazardous waste disposed	kg	36.0	0	0	0	0	0			
Non-hazardous waste disposed	kg	0.293	0	0	0	50.0	0			
Radioactive waste disposed	kg	0	0	0	0	0	0			

### > Output Flows

Results for 1000kg of Tubular Piles										
Indicator	Unit	A1:A3	C1	C2	C3	C4	D			
Component for re-use	kg	0	0	0	0	0	0			
Materials for recycling	kg	0	0	0	0	950	0			
Materials for energy recycling	kg	0	0	0	0	0	0			
Exported energy, electricity	MJ	0	0	0	0	0	0			
Radioactive waste disposed	MJ	0	0	0	0	0	0			





### References

#### » ISO 14020:2000

Environmental labels and declarations -- General principles

#### » ISO 14040:2006

Environmental management -- Life cycle assessment -- Principles and framework

#### » ISO 14044:2006

Environmental management -- Life cycle assessment -- Requirements and guidelines

#### » ISO 14025:2006

Environmental labels and declarations -- Type III environmental declarations -- Principles and procedures

#### **EN 15804:2012+A2:2019**

*Sustainability of construction works - Environmental product declarations - Core rules for the product category of construction product* 

- The International EPD® System www.environdec.com
- > The International EPD® System The General Programme Instructions v3.01
- > The International EPD® System PCR 2029:14 Construction products v1.1 (EN 15804:A2)
- Ecoinvent 3.7 www.ecoinvent.org
- SimaPro LCA Software www.simapro.com
- Mazlum Spiral Pipes www.mazlumboru.com.tr



# Contact

#### **Third party verfier** Vladimír Kočí, PhD

Vladimír Kočí, PhD Šárecká 5, 16000 Prague 6/Czech Republic *www.lcastudio.cz* 

#### **Owner of Declaration**

Mazlum Mangatay Boru Sondajcılık İnş. Tarım Ürünleri San. Tic. A.Ş. Adana Hacı Sabancı OSB İstiklal Cd. No:10 Sarıçam/Adana www.mazlumboru.com.tr

#### LCA Study & EDP Design Conducted By

Semtrio Sustainability Consulting BUDOTEK Teknopark, No 8/27 Umraniye/Istanbul Turkey www.semtrio.com









Adana Hacı Sabancı OSB İstiklal Cd. No:10 Sarıçam/Adana www.mazlumboru.com.tr